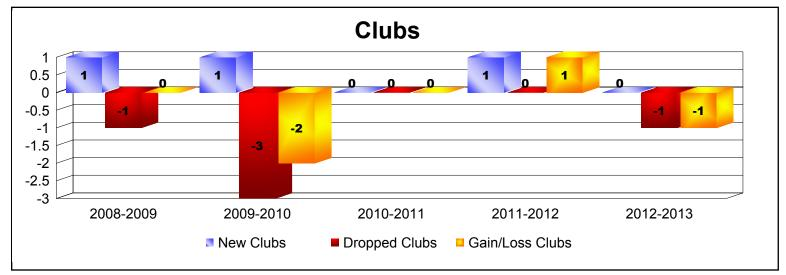
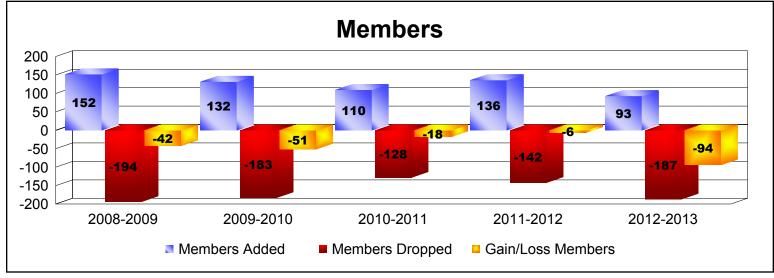
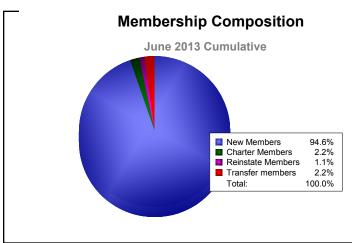
District 13 K

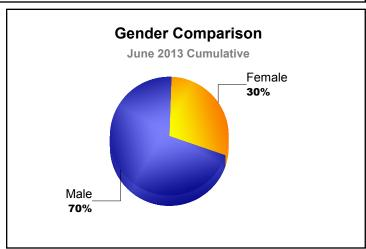
As of June 2013 Cumulative

Year	New Clubs	Dropped Clubs	Gain/ Loss Clubs	New Members	Charter Members	Reinstate Members	Transfer Members	Total Member Added	Total Members Dropped	Gain/ Loss Members
2008-2009	1	-1	0	127	24	1	0	152	-194	-42
2009-2010	1	-3	-2	93	31	3	5	132	-183	-51
2010-2011	0	0	0	103	0	2	5	110	-128	-18
2011-2012	1	0	1	104	24	2	6	136	-142	-6
2012-2013	0	-1	-1	88	2	1	2	93	-187	-94
Average	1	-1	0	103	16	2	4	125	-167	-42









MBR0065 Page 1 of 1 9/12/2013 11:17:43AM